# PRIME 4

Bulletin SS01096 Issue/Rev. 1.8 (11/14)

# SMITH METER® PD METERS

The Smith Meter® PRIME 4 Meter is a 4", single-case, positive displacement meter designed for maximum accuracy and reliability. The PRIME 4 is ideal for loading rack service and custody transfer of petroleum products. Applications include gasolines and oxygenates, ethanol, kerosene, diesel fuel, jet fuels, and fuel oils.

# **FEATURES**

- » Superior Accuracy Minimal slippage for outstanding linearity and maximum accuracy.
- » Low Pressure Drop A unique flow pattern minimizes pressure drop to less than 3.2 psi at extended maximum flow.
- Superb Reliability Unique design with only three moving parts means low initial cost and minimum maintenance. Direct pulse output eliminates the mechanical drive train resulting in fewer parts to fail and no need for a packing gland.
- » Long Service Life Horizontal rotor and specially designed journal bearings minimize wear.
- » Long-Term Stability Polyketone blades show decreased wear over time keeping the meter stable between proving intervals and resulting in time and cost savings.

## **OPTIONS**

**Quadrature (Dual Output Signal)** – Two discrete pulse channels are generated 90 electrical degrees out-of-phase with each other. By monitoring these signals with a pulse sequence comparator, the integrity of the system can be checked for pulse transmission errors (noise), loss of transmitter power, malfunctioning transmitter, and faulty transmission cable.

- 1 The Standard Buna seals are suitable for all loading rack fuels, blends, and additives. Viton seals are offered for those users who prefer these seals.
- 2 ANSI and DIN flanges are raised face.
- 3 PED required for all European countries. Equipment must be manufactured by Ellerbek, Germany facility.



We put you first. And keep you ahead.



# **SPECIFICATIONS**

# Flow Range

Units	Extended	Normal Flow Range		Extended
	Min.	Min.	Max.	Max.
GPM	45	75	750	900
L/min	190	285	2,850	3,400

#### Operating Temperature Range

Standard: (Buna-N) Seals -20°F to 150°F (-29°C to 65°C). Optional: Viton¹ Seals 10°F to 200°F (-12°C to 93°C). Optional: Low Swell Buna Seals -20°F to 150°F (-29°C to 65°C).

End	Housing/	Maximum Working Pressure @ 100°F			
Connections <sup>2</sup>	Cover Material	psig	kPa	bar	Pressure Code <sup>3</sup>
4" ANSI 150	Steel	285	1,965	19	B31.3
DN 100, PN 16	Steel	232	1,600	16	PED
DN 100, PN 25	Steel	362	2,500	25	PED

### Accuracy

Applicable to loading rack products from gasoline to fuel oil.

#### Repeatability:

Less than or equal to ±0.02%.

# Linearity4:

±0.15% over the normal flow range.

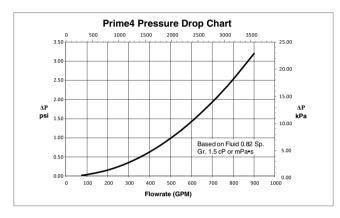
±0.25% over the extended flow range.

#### Stability:

Better than  $\pm 0.05\%$  per 10 million gallons (38 million liters).

#### **Maximum Viscosity**

Up to 100 mPa·s.



# Pulse Pick-Up Sensor

Type: Square wave/current sinking.

Input: 6-28 Vdc, 30 mA max., 20 mA typical.

## Output Signal:

Voltage High: (See chart below)

Voltage Low: 0.8 Vdc @ 20 mA sink current. Duty Cycle: 70% on, 30% off to 30% on, 70% off.

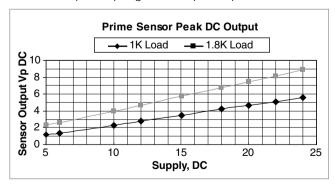
#### Quadrature:

Separation for dual output signal is 90 ±40

electrical degrees.

### Pulse Resolution:

50 pulses per gallon (13 pulses per litre).



- 4 Based on Kerosene (0.82 sp. gr., 1.5 mPa·s) (1.5 cP).
- 5 Cable loop resistance must be limited to 50  $\Omega$  maximum. Cable loop resistance = 2 x cable length (ft) x cable resistance ( $\Omega$ /ft).

## Signal Cable

Three-wire shielded for single-channel transmission. Four-wire shielded for dual-channel transmission.

Size	Distance
#20 AWG	Up to 2,000 ft. (610 m)⁵
#18 AWG	Up to 3,000 ft. (915 m)⁵
#16 AWG	Up to 5,000 ft. (1,525 m) <sup>5</sup>

### Wiring Connections

#### Weight

310 lb (140 kg.).

Red 6-28 Vdc Black Common White Signal A

Yellow Signal B (Optional)

#### **APPROVALS**

#### **Electrical**

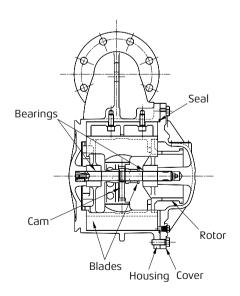
UL/CUL Listed (U.S. and Canada) for use in Class I, Groups C and D, Division 1 and 2 hazardous locations NEMA 4.

Class II, Groups E, F, and G, Division 1 and 2 hazardous locations.

European/ATEX – Ex d IIB T6, PTB 03 ATEX 032.

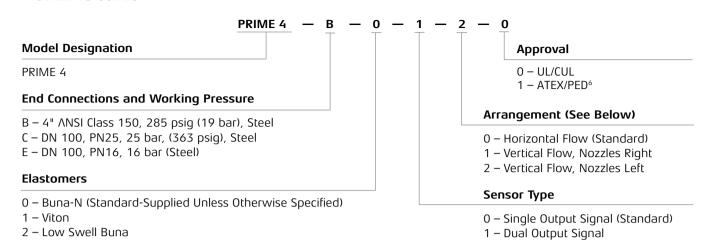
### Weights & Measures

NTEP (US), Measurement Canada (Canada), PTB (Germany), GOST (Russia), PTB issued MID system certificates are available for the EU and others. INMETRO/DIMEL No. 0144. Consult factory for other.



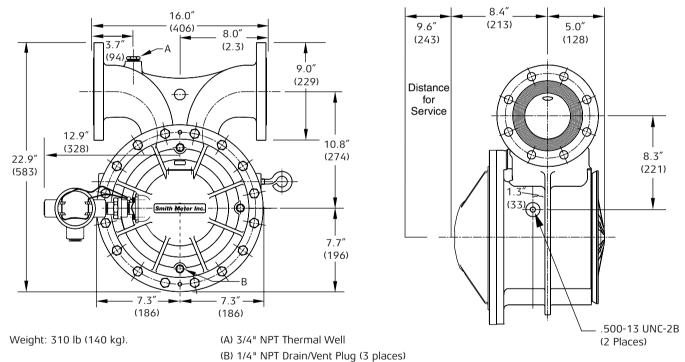
Housing and Cover	Steel
Blades	Polyketone
Rotor	Cast Iron
Cam	Hard Surfaced Steel
Bearings	Journal Type Cast Iron/Hard Surfaced Steel
Seals	Buna-N⁺, Viton, or Low Swell Buna

+ Standard



#### **DIMENSIONS**

# Inches (mm)



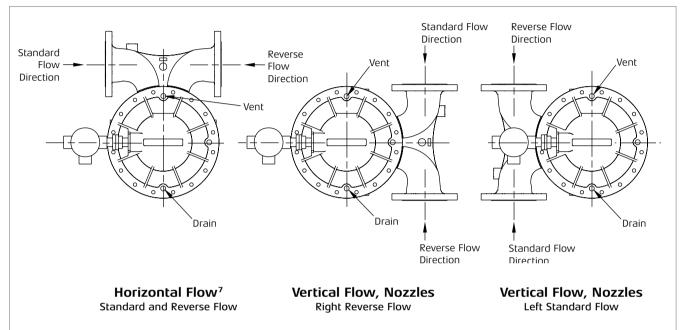
**Note:** Dimensions – Inches to the nearest tenth (millimeters to the nearest whole mm), each independently dimensioned from respective engineering drawings.

6 PED required for all European countries. Equipment must be manufactured by Ellerbek, Germany facility.



# We put you first. And keep you ahead.

### **ARRANGEMENT**



**Note:** Drain must always be in down position as shown. Vent source should always be the highest vertical point of the meter. The cover vent may not always be at this point and an alternate vent source should be used.

7 Horizontal flow with nozzles down is an alternate arrangement. However, it is not preferred because external drain plugs in the piping are required. If this arrangement is used, the cover should be rotated to place the drain in the down position.

#### Revisions included in SS01096 Issue/Rev. 1.8 (11/14):

Page 2: Reference to SS01096A1 removed; Repeatability incorrectly changed from ±0.02% to ±0.01%. Page 3: Reference SS01096A2 removed. INMETRO/ DIMEL No. 0144 approval added to page 2.

The specifications contained herein are subject to change without notice and any user of said specifications should verify from the manufacturer that the specifications are currently in effect. Otherwise, the manufacturer assumes no responsibility for the use of specifications which may have been changed and are no longer in effect.

Contact information is subject to change. For the most current contact information, visit our website at www.fmctechnologies.com/measurementsolutions and click on the "Contact Us" link in the left-hand column.

FMC Technologies Measurement Solutions, Inc. 500 North Sam Houston Parkway West, Suite 100 Houston, Texas 77067 USA P:+1 281.260.2190 USA Operation 1602 Wagner Avenue Erie, Pennsylvania 16510 USA P:+1 814.898.5000

Germany Operation Smith Meter GmbH Regentstrasse 1 25474 Ellerbek, Germany P:+49 4101 304.0